

# 22-23 Climate Survey for Students

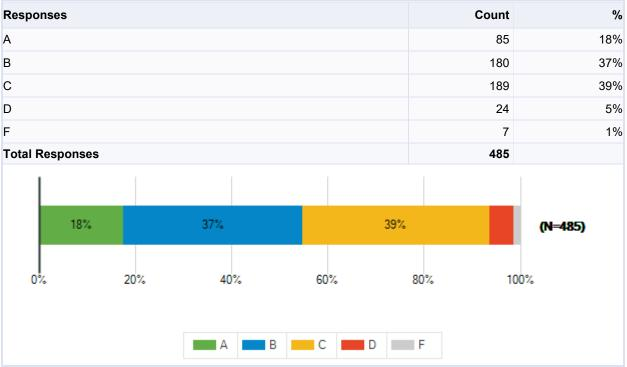
Survey Results

**George Junior High** 

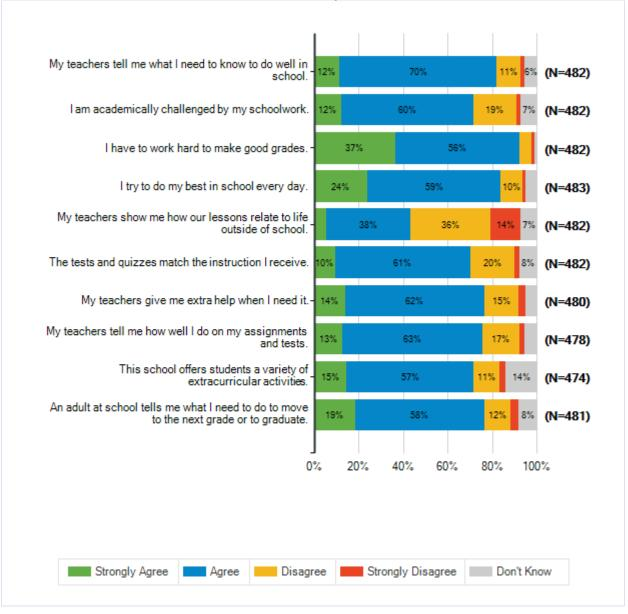
Lamar Consolidated ISD February 1 - March 21, 2023



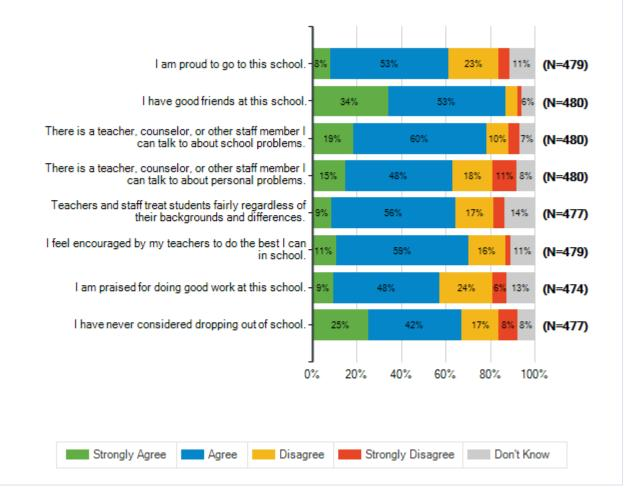
Students receive grades of A, B, C, D or F to report the quality of their work. What grade would you give the overall quality of the education at your school? On this scale, A represents outstanding, C is average and F is failing.



		Strongly Agree	Agree	Disagree	Strongly Disagree	Don't Know	Total Responses
	My teachers tell me what I	56	339	52	8	27	
a)	need to know to do well in school.	12%	70%	11%	2%	6%	482
	I am academically challenged	59	287	91	9	36	
b)	by my schoolwork.	12%	60%	19%	2%	7%	482
	I have to work hard to make	177	268	26	6	5	
c)	I have to work hard to make good grades.	37%	56%	5%	1%	1%	482
		117	287	49	6	24	
d)	I try to do my best in school every day.	24%	59%	10%	1%	5%	483
	My teachers show me how	26	183	172	66	35	
e)	our lessons relate to life outside of school.	5%	38%	36%	14%	7%	482
	The tests and quizzes match	46	293	94	12	37	
f)	the instruction I receive.	10%	61%	20%	2%	8%	482
		68	299	73	15	25	
g)	My teachers give me extra help when I need it.	14%	62%	15%	3%	5%	480
	My teachers tell me how well	62	299	80	11	26	
h)	I do on my assignments and tests.	13%	63%	17%	2%	5%	478
	This school offers students a	69	271	54	14	66	
i)	variety of extracurricular activities.	15%	57%	11%	3%	14%	474
	An adult at school tells me	89	278	57	17	40	
j)	what I need to do to move to the next grade or to graduate.	19%	58%	12%	4%	8%	481



&r	ıbsp						
Ho	w strongly do you agree or d	lisagree wit	h each of th	e following sta	atements?		
		Strongly Agree	Agree	Disagree	Strongly Disagree	Don't Know	Total Responses
	I am proud to go to this	40	253	108	23	55	
(a)	school.	8%	53%	23%	5%	11%	479
	I have good friends at this	164	252	26	9	29	
(b)	school.	34%	53%	5%	2%	6%	480
	There is a teacher, counselor,	89	286	48	24	33	
(c)	or other staff member I can talk to about school problems.	19%	60%	10%	5%	7%	480
	There is a teacher, counselor, or other staff member I can	72	230	86	53	39	
(d)	talk to about personal problems.	15%	48%	18%	11%	8%	480
	Teachers and staff treat students fairly regardless of	41	266	81	23	66	
(e)	their backgrounds and differences.	9%	56%	17%	5%	14%	477
	I feel encouraged by my	52	285	78	11	53	
(f)	teachers to do the best I can in school.	11%	59%	16%	2%	11%	479
	I am praised for doing good	45	227	113	29	60	
(g)	I am praised for doing good work at this school.	9%	48%	24%	6%	13%	474
		121	199	80	39	38	
(h)	I have never considered dropping out of school.	25%	42%	17%	8%	8%	477

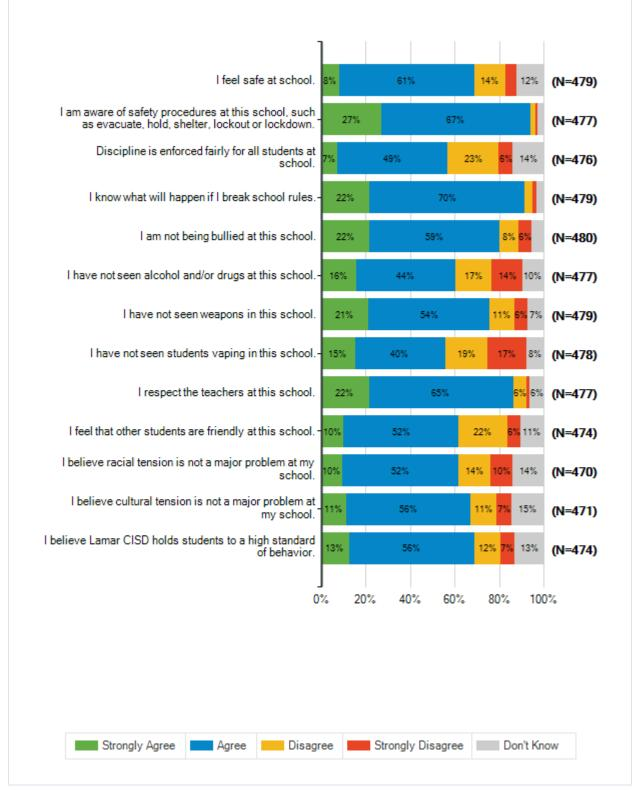


	lbsp		h angh af the	fallowing of	-1		
нс	w strongly do you agree or d	Strongly Agree	Agree	Disagree	Strongly Disagree	Don't Know	Total Response
	I receive support that	25	294	77	9	72	-
a)	addresses my individual needs.	5%	62%	16%	2%	15%	477
	I receive the support I need to	69	316	44	12	35	
b)	prepare for the next grade level/life after high school.	14%	66%	9%	3%	7%	476
		44	307	68	10	45	
c)	My teacher(s) is/are available when needed.	9%	65%	14%	2%	9%	474
		31	224	136	44	43	
(d)	I adapt to changes easily.	6%	47%	28%	9%	9%	478
		31	211	115	72	46	
(e)	I handle frustrations well.	7%	44%	24%	15%	10%	475
	I can complete all my	47	231	120	30	51	
(f)	assignments in a timely manner.	10%	48%	25%	6%	11%	479
	I receive support that addres I receive the support I ne grade le		for the next	62	%		(N=477) (N=476)
	My teacher(s) is/ar	e available wł	nen needed 9	9%	65%	14% 9%	(N=474)
	I	adapt to char	nges easily6	% 47%	285	% <mark>9%</mark> 9% (	(N=478)
		l handle frustr	ations well7	% 44%	24%	15% 10%	(N=475)
	l can complete all my assignr	ments in a tim	ely manner1	0% 489	6 2	5% <mark>6%</mark> 11% (	(N=479)
			] 0%	20%	40% 60%	80% 100%	
	Strongly Agree	Agree	Disagre		gly Disagree	Don't Knov	

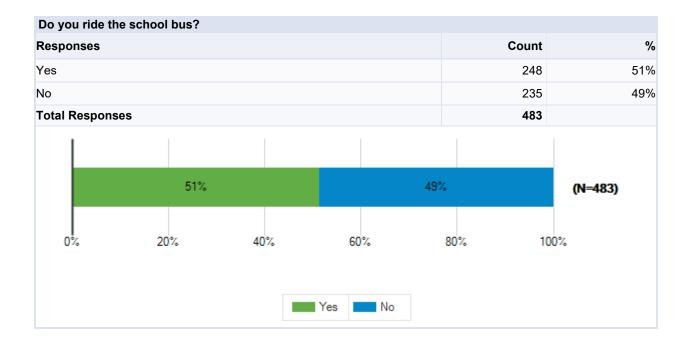
&n	bsp						
Но	w strongly do you agree or d	lisagree with	n each of th	e following st	atements?		
		Strongly Agree	Agree	Disagree	Strongly Disagree	Don't Know	Total Responses
	A principal, teacher, guidance counselor, or college &	0	0	0	0	0	
(a)	career facilitator has given me advice on how to apply for scholarships.	0%	0%	0%	0%	0%	0
	A principal, teacher, guidance counselor, or college & career facilitator has given	0	0	0	0	0	
b)		0%	0%	0%	0%	0%	0
	A principal, teacher, guidance counselor, or college &	0	0	0	0	0	
(c)	career facilitator has explored post-high school career and education paths with me.	0%	0%	0%	0%	0%	0
	т	nere were r	o respon	ses to this q	uestion.		
		lete were i	lo respons	ses to this q	uestion.		

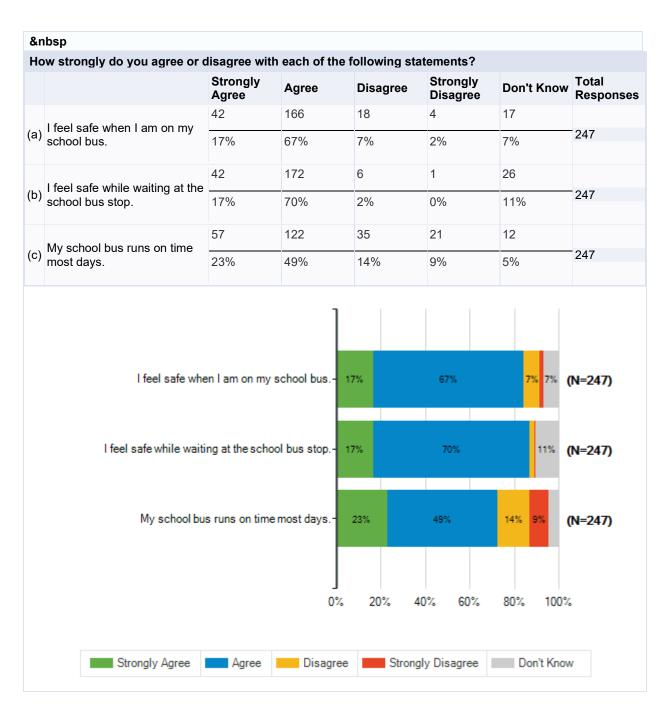
	w strongly do you agree or o	lisagree with	n each of the	following sta	tements?		
		Strongly Agree	Agree	Disagree	Strongly Disagree	Don't Know	Total Response
	My parants/guardians ask ma	143	278	39	9	12	
a)	My parents/guardians ask me about my day at school.	30%	58%	8%	2%	2%	481
	My parents/guardians	49	221	138	21	52	
b)	participate in school activities with me.	10%	46%	29%	4%	11%	481
	My parents/guardians communicate with my	74	246	80	12	67	
(c)	teachers about how I am doing in school.	15%	51%	17%	3%	14%	479
	My parents/guardians or other family members help	93	291	51	16	30	
d)	me with my homework if I ask.	19%	60%	11%	3%	6%	481
	Manager P. 19		1				
	My parents/guardians parti	cipate in scho		1% 46%	29	% 11% (	N=481)
			with me. The				,
	My parents/guardians comm	unicate with m how I am doing	ny teachers g in school.	15% 5	51%	17% 14% (	N=479)
	about						
	about My parents/guardians or other			19%	60%	11% 6% (	N=481)
	about My parents/guardians or other	family membe ith my homew		19%	60%	11% 6% (	N=481)
	about My parents/guardians or other		rork if lask.				
	about My parents/guardians or other				60% 0% 60%	11% 6% <b>(</b> 80% 100%	

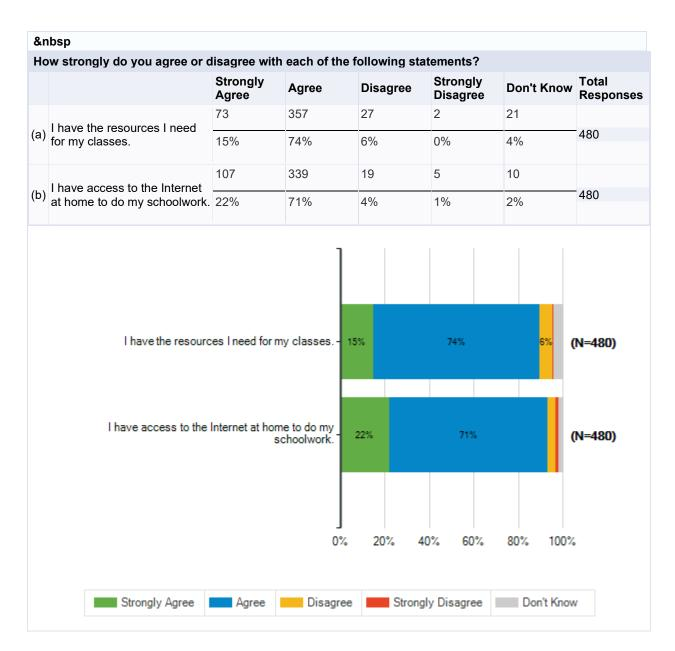
		Strongly	Agree	Disagree	Strongly	Don't Know	Total
		Agree 39	290	_	Disagree 24		Responses
(a)	I feel safe at school.			67		59	479
(a)		8%	61%	14%	5%	12%	-13
	I am aware of safety procedures at this school,	129	320	10	5	13	
(b)	such as evacuate, hold, shelter, lockout or lockdown.	27%	67%	2%	1%	3%	477
	Dissipling is optorood fairly	35	235	110	30	66	
(c)	Discipline is enforced fairly for all students at school.	7%	49%	23%	6%	14%	476
	I know what will happen if I	105	333	17	9	15	
(d)	break school rules.	22%	70%	4%	2%	3%	479
	I am not being bullied at this	104	281	40	29	26	
(e)	I am not being bullied at this school.	22%	59%	8%	6%	5%	480
	I have not eeen alachal	76	211	79	65	46	
(f)	I have not seen alcohol and/or drugs at this school.	16%	44%	17%	14%	10%	477
	I have not each weepone in	102	261	52	29	35	
(g)	I have not seen weapons in this school.	21%	54%	11%	6%	7%	479
	I have not seen students	73	193	91	83	38	
(h)	vaping in this school.	15%	40%	19%	17%	8%	478
		103	308	28	8	30	
(i)	I respect the teachers at this school.	22%	65%	6%	2%	6%	477
		48	245	103	28	50	
(j)	I feel that other students are friendly at this school.	10%	52%	22%	6%	11%	474
	I believe racial tension is not	45	246	66	47	66	
(k)	a major problem at my school.	10%	52%	14%	10%	14%	470
	I believe cultural tension is	53	264	54	31	69	
(I)	not a major problem at my school.	11%	56%	11%	7%	15%	471
	I believe Lamar CISD holds	60	266	55	31	62	
m)	students to a high standard of behavior.	13%	56%	12%	7%	13%	474



	llying						
		Strongly Agree	Agree	Disagree	Strongly Disagree	Don't Know	Total Responses
	If I tell a teacher or other adult that someone is bullying me,	59	277	52	29	60	
(a)	that person will do something to help.	12%	58%	11%	6%	13%	477
	Studente here make it eleer	31	168	132	73	73	
b)	Students here make it clear that bullying is not tolerated.	6%	35%	28%	15%	15%	477
	Taaahara hara maka it alaar	97	274	48	19	39	
c)	Teachers here make it clear that bullying is not tolerated.	20%	57%	10%	4%	8%	477
	If I tell a teacher or ot bullying me, that person v			12%	58%	11% 6% 13% <b>(</b>	N=477)
				12%	58%	11% 6% 13% <b>(</b>	N=477)
		will do somet	hing to help. <sup>- 1</sup>	12% % 35%	58%		N=477) N=477)
	bullying me, that person v	will do somet	hing to help 1 Illying is not				
	bullying me, that person v	will do somet t clear that bu	hing to help. <sup>–</sup> Illying is not tolerated. <sup>–</sup> S			15% 15% (	
	bullying me, that person v Students here make in	will do somet t clear that bu	hing to help. Illying is not tolerateds'	% 35%	28%	15% 15% (	N=477)
	bullying me, that person v Students here make in	will do somet t clear that bu	hing to help. Illying is not tolerateds Illying is not tolerated.	% 35% 20%	28%	15% 15% ( 10% 8% (	N=477) N=477)
	bullying me, that person v Students here make in	will do somet t clear that bu	hing to help. Illying is not tolerateds'	% 35% 20%	28%	15% 15% (	N=477) N=477)





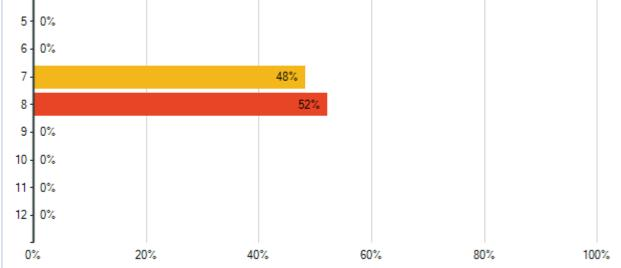


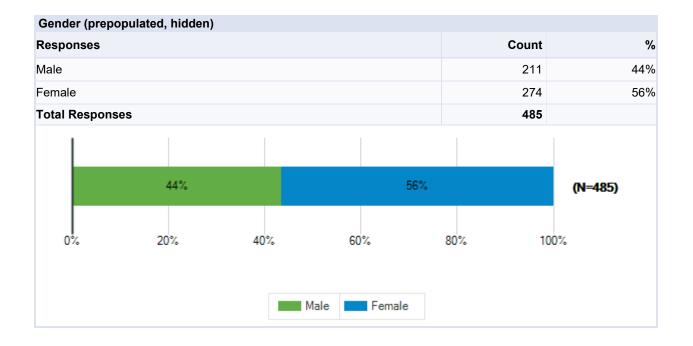
Но	w strongly do you agree or o	disagree wit	h each of the	following sta	atements?		
		Strongly Agree	Agree	Disagree	Strongly Disagree	Don't Know	Total Response
		47	243	120	33	37	
a)	My school is kept clean.	10%	51%	25%	7%	8%	480
	My school is well-maintained,	61	310	63	18	29	
0)	with working air conditioning and heat, good lighting and well-kept grounds.	13%	64%	13%	4%	6%	481
		My school is	kept clean 10'	% 511	6 2	25% 7% 8% (	N=480)
	My school is well-ma conditioning and heat, go	aintained, with	working air		64%		N=480) N=481)
	My school is well-ma conditioning and heat, go	aintained, with	working air ad well-kept - 1;	3%			N=481)

		Strongly Agree	Agree	Disagree	Strongly Disagree	Don't Know	Total Responses
	All students have equitable	64	299	21	3	88	
(a)	access and opportunity to succeed.	13%	63%	4%	1%	19%	475
	The district distributes	48	251	33	11	134	
(b)	resources equitably to all schools in the district.	10%	53%	7%	2%	28%	477
	The campus equitably	55	283	23	6	108	
(c)	represents students and families of diverse backgrounds.	12%	60%	5%	1%	23%	475
	Curriculum materials are	36	245	18	7	169	
(d)	culturally diverse.	8%	52%	4%	1%	36%	475
	All students have equitable	access and o	opportunity to	13%	63%	19%	(N=475)
	All students have equitable	access and c		13%	63%	19%	(N=475)
	All students have equitable The district distribute	s resources e	succeed.				(N=475) (N=477)
		s resources e	succeed.				
		s resources e schools i sents students	quitably to all n the district.			28%	
	The district distribute	s resources e schools i sents students of diverse b	quitably to all n the district. <sup>-1</sup> and families vackgrounds. <sup>-1</sup>	0% 53 2%	% <b>7%</b> 60%	28% 23%	(N=477)
	The district distribute The campus equitably repres	s resources e schools i sents students of diverse b	quitably to all n the district. <sup>-1</sup> and families vackgrounds. <sup>-1</sup>	0% 53 2%	% <b>7%</b> 60%	28% 23%	(N=477) (N=475)
	The district distribute The campus equitably repres	s resources e schools i sents students of diverse b	quitably to all n the district. <sup>-1</sup> and families vackgrounds. <sup>-1</sup>	0% 53 2% % 52%	% <b>7%</b> 60%	28% 23%	(N=477) (N=475) (N=475)

	Iture and Climate						
Th	inking about your school, ho		do you agre	e or disagree			
		Strongly Agree	Agree	Disagree	Strongly Disagree	Don't Know	Total Response
	School leaders and staff at	88	303	11	5	69	
(a)	my school are welcoming to families of all cultures.	18%	64%	2%	1%	14%	476
	School leaders and staff at	79	307	8	4	78	
b)	my school are welcoming to families of all economic backgrounds.	17%	64%	2%	1%	16%	476
	School leaders and staff at	77	313	15	5	65	
c)	my school are welcoming to families of all races/ethnicities.	16%	66%	3%	1%	14%	475
	School leaders and staff at	75	308	12	5	77	
(d)	my school are welcoming to families of all religions.	16%	65%	3%	1%	16%	477
	School leaders and staff at my school are welcoming to	93	307	9	6	61	
e)	families who speak languages other than English.	20%	64%	2%	1%	13%	476
	School leaders and staff at my		elcoming to all cultures.	18%	64%	14% (	N=476)
	School leaders and staff at my families of al	r school are w I economic ba		17%	64%	16% (	N=476)
	School leaders and staff at my famili	school are w es of all races	elcoming to /ethnicities.	16%	66%	14% (	N=475)
	School leaders and staff at my	school are w families of a	elcoming to all religions.	16%	65%	16% (	N=477)
	School leaders and staff at my families who speak lang	school are w uages other th	velcoming to nan English.	20%	64%	13% (	N=476)
			01	% 20% 4	40% 60%	80% 100%	
	Strongly Agree	Agree	Disagr	ee Strong	gly Disagree	Don't Know	V

Grade Level (prepopulated, hidden)		
Responses	Count	%
5	0	0%
6	0	0%
7	233	48%
8	252	52%
9	0	0%
10	0	0%
11	0	0%
12	0	0%
Total Responses	485	
]		( N = 485 )
5-0%		
6 0%		



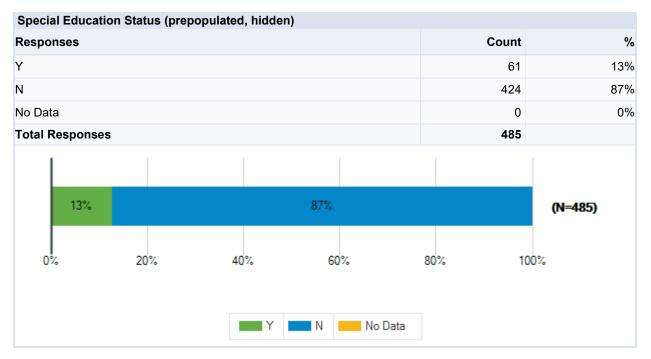


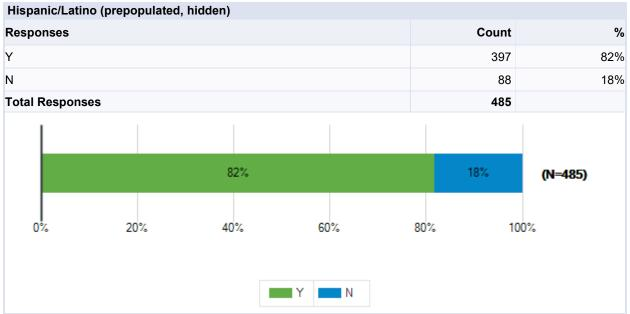
Free or Reduced Price Meal Stat	tus (prepopul	ated, hidden)			
Responses				Count	%
NOT ECON DIS				12	2%
ELIGIBLE FREE				32	7%
No Data				435	90%
ELIGIBLE REDUCE		0	0%		
OTH ECON DISADV				6	1%
Total Responses				485	
NOT ECON DIS - 2% ELIGIBLE FREE - 7%				(N=	,
No Data -				90%	
ELIGIBLE REDUCE - 0%					
OTH ECON DISADV- 1%					
J 0%	20%	40%	60%	80%	100%

Language Spoken at Home(prepopulated, hidden)		
Responses	Count	%
AFRIKAANS	0	0%
AKAN	0	0%
ALBANIAN, TOSK	0	0%
AMHARIC	0	0%
ARABIC	1	0%
BALINESE	0	0%
BENGALI	0	0%
BOSNIAN	0	0%
BURMESE	0	0%
CAMBODIAN	0	0%
CANTONESE	0	0%
CEBUANO	0	0%
CHAOCHOW/TEOCHIU	0	0%
CHINESE	0	0%
CROATIAN	0	0%
CROW	0	0%
CZECH	0	0%
EFIK	0	0%
ENGLISH	292	60%
ESKIMO	1	0%
ESTONIAN	0	0%
ETHIOPIC	0	0%
EWE	0	0%
FARSI	1	0%
FINNISH	0	0%
FRENCH	0	0%
FUKIEN/HOKKIEN	0	0%
GERMAN	0	0%
GUJARATI	1	0%
HAINANESE	0	0%
HAITIAN-CREOLE	0	0%
НАККА	0	0%
HAUSA	0	0%
HEBREW	0	0%
HINDI	0	0%
HUNGARIAN	0	0%
IBO/IGBO	0	0%
ILONGGO	0	0%

22-23 Climate Survey		0.07
	0	0%
ITALIAN	0	0%
JAPANESE	0	0%
KACHE	0	0%
KONKANI	0	0%
KOREAN	0	0%
KRIO	0	0%
KURDISH	0	0%
LAOTIAN	0	0%
LINGALA	0	0%
LITHUANIAN	0	0%
LUGANDA	0	0%
MALAY	0	0%
MALAYALAM	0	0%
MANDARIN	0	0%
MANDE	0	0%
MARATHI	0	0%
NATIVE AMERICAN LANGUAGES	0	0%
NEPALI	0	0%
NORWEGIAN	0	0%
No Data	1	0%
ORIYA	0	0%
OTHER LANGUAGES	0	0%
PANJABI	0	0%
PASHTO	1	0%
PILIPINO	0	0%
POLISH	0	0%
PORTUGUESE	0	0%
RUSSIAN	0	0%
SAMOAN	0	0%
SERBIAN	0	0%
SHANGHAI	0	0%
SHONA	0	0%
SIKKIMESE	0	0%
SINDHI	0	0%
SINHALESE	0	0%
SOMALI	0	0%
SOTHO	0	0%
SPANISH	185	38%
SWAHILI	0	0%
SWEDISH	0	0%

TAIWANESE/FORMOSAN/MIN NAN	0	0%
TAMIL	0	0%
TELUGU	0	0%
THAI	0	0%
TIBETAN	0	0%
TIGRINYA	0	0%
TIWA	0	0%
TURKISH	0	0%
UKRAINIAN	0	0%
URDU	1	0%
VIETNAMESE	0	0%
YORUBA	1	0%
Total Responses	485	





Race/Ethnicity (prepopulated, h	idden)					
Responses				C	ount	%
White					367	76%
Asian					7	1%
American Indian or Alaskan Native					45	9%
Black or African American					62	13%
Native Hawaiian or Other Pacific Is	lander				4	1%
Total Responses					485	
American Indian or Alaskar Black or African Ar Native Hawaiian or Other Pacific I	nerican - 13%			7	(N = 48	5 <b>)</b>
	0%	20%	40%	60%	80%	100%

